

GUIDELINES FOR COMPLETING THE APPLICATION FORM FOR THE SELECTION PROCEDURE ON PICA

To fill out an application, the user accesses the PICA platform via the address: https://pica.cineca.it/unier/phd41 and once he reaches the page he has to click on the button Gestiscile domande/Manage Your Applications.

≮ Home

BANDO DI CONCORSO PER L'AMMISSIONE AL CORSO DI DOTTORATO DI RICERCA -XL CICLO - ANNO ACCADEMICO 2024/2025



Pica allows access to content only after registration and user authentication. If the user accesses PICA for the first time, then he must register and enter all the requested data in the form. After registration, PICA requires the user to authenticate.

The methods of authentication on PICA are:

- 1. Login via account PICA, LOGINMIUR, REPRISE o REFEREES
- 2. Login via SPID (only for federated institutions)
- 3. Login via SSO (only for configured institutions)

LOGIN





Logging via Login via SPID or INSTITUTIONAL CREDENTIALS, the page containing all the FEDERATED INSTITUTIONS will be shown.

NB: In case of login via SPID, no signature will be required when submitting the application.

Seleziona una delle federazioni disponibili

Nota: scegliere una federazione consente di

- presentare domanda di partecipazione esclusivamente ad un bando pubblicato dall'Ente con cui si è effettuato il login con credenziali SPID o istituzionali
- navigare in sola visualizzazione sui bandi di tutti gli enti

per cambiare Ente di presentazione delle domande occorre effettuare un logout, e scegliere la federazione corrispondente.

L'accesso tramite SPID su PICA è consentito solamente per gli enti abilitati e presenti in questo elenco



The user selects the reference institution and is redirected to the relevant credentials entry page. Once logged in, the user is redirected to the PICA page of the university where he can start filling in his application by going to Compila una nuova domanda/New submission.

3ANDO DI CONCORSO PER L'AMMISSIONE AL CORSO DI DOTTORATO DI RICERCA – XLI SICLO – ANNO ACCADEMICO 2025/2026

Domande in bozza / Draft applications: 1

Domande presentate / Submitted applications: 0



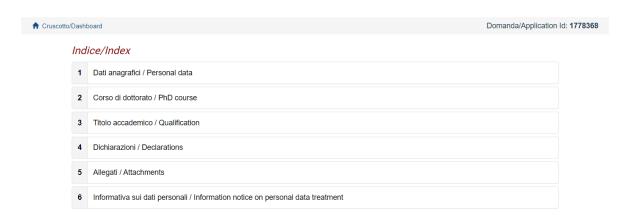
Compila una nuova domanda / New submission



The application form is divided into pages and sections. Fill in every single page in all its sections.

∢ Home

BANDO DI CONCORSO PER L'AMMISSIONE AL CORSO DI DOTTORATO DI RICERCA - XL CICLO - ANNO ACCADEMICO 2024/2025



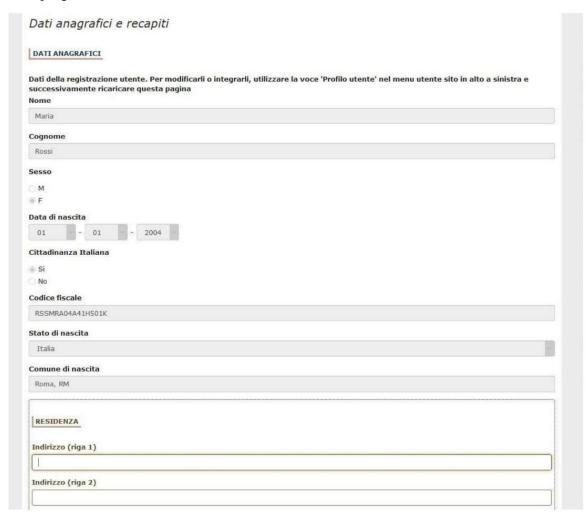
After completing a page press the Salva e Prosegui/Save and Proceed button at the bottom of the page.

If the entry was successful, the system passes to the next page; otherwise error messages/warnings will appear and the user will have to correct the data already entered or insert the missing data. To view the contents of the pages only, click on Successiva/Next (top right).

BANDO DI CONCORSO PER L'AMMISSIONE AL CORSO DI DOTTORATO DI RICERCA - XLI CICLO - ANNO ACCADEMICO 2025/2026 ↑ Cruscotto/Dashboard | 🖪 Indice/Index Domanda/Application Id: 2247508 ← Precedente/Previous → Successiva/Next Corso di dottorato / PhD course Corso di dottorato / PhD course Corso / Phd Course -- selezionare un corso / select a course Dato obbligatorio / Mandatory field Presento domanda per: Sceali posti 🗆 Idoneità di cui all'art. 2 co. 1 lett. a) — borsa di studio finanziata dall'Ateneo/place referred to art. 2 co. 1 lett. a) - Scholarship fully funded by the University. □ Idoneità di cui all'art. 2 co. 1 lett. b) – borsa di studio finanziata dall'Ateneo riservata a candidati laureati presso università straniere/place referred to art. 2 co. 1 lett. b) -Scholarship fully funded by the University for candidates from abroad □ Idoneità di cui all'art. 2 co. 1 lett. c) – borsisti di stati esteri/Foreign Country Fellows Unoneità di cui all'art. 2 co. 1 lett. d) – borsa di studio finanziata da enti esterni a tema vincolato/scholarship funded by external organizations with a specific subject area 🗆 Idoneità di cui all'art. 2 co. 1 lett. e) — borsa di studio finanziata da bando ACN — Agenzia per la Cybersicurezza Nazionale a tema vincolato/ scholarship funded by the ACN - National Cybersecurity Agency call, with a specific subject area Scegliere min. 1 opzione o max. 2 opzioni tra lett. a) e lett. d) o lett. a) e lett. e)

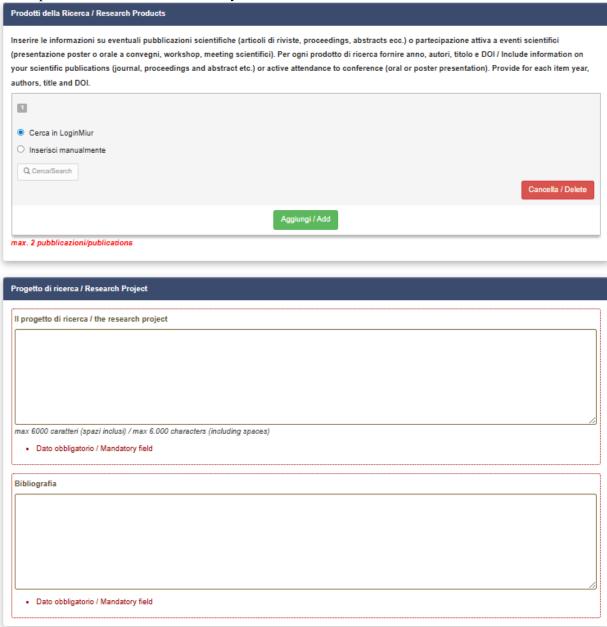


Some personal information in Personal Data and contact details will already be pre-filled. If there are errors in the personal data entered during registration, the user can modify them by accessing the "User profile" at the top right.



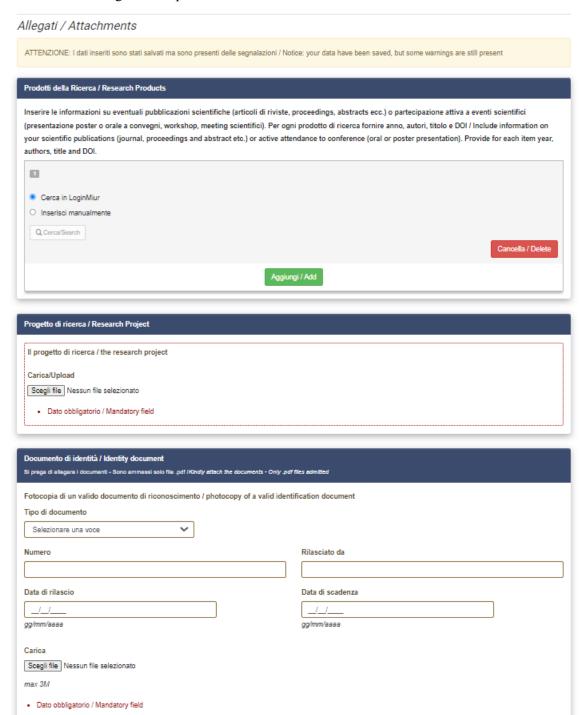


It is important to fill in all the mandatory fields:



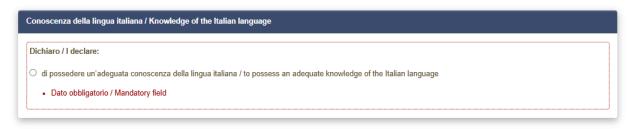


Otherwise warnings will be present:

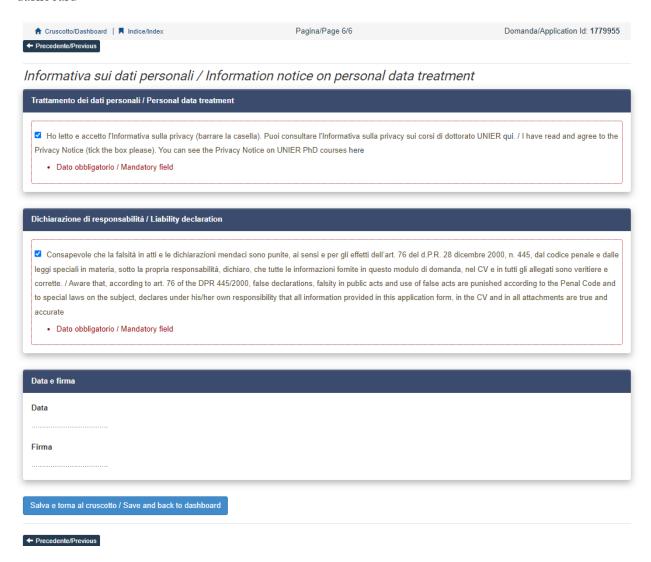




On page 4 you will find the section dedicated to the declarations, which also includes the statement regarding the Italian language:



Once you reach the last page of the announcement, click on Salva e torna al cruscotto/Save and back to dashboard






Once all the pages/sections have been completed, the candidate will see the application to be presented on the dashboard, with the status "in bozza / draft". Applications in "in bozza / draft" status can be modified and verified through the special keys.



By clicking on the Firma e Presenta/Sign and Submit button, the system generates a preview of the application file.

The candidate must confirm his intention to submit the application again by clicking on "Firma/Sign" at the bottom of the page.





The system generates the PDF of the application and offers the different signature methods (manual, digital or via the "ConFirma" service).



FIRMA DIGITALE / DIGITAL SIGNATURE

↑ Cruscotto/Dashboard

Domanda/Application Id: 63998

Il sistema supporta le seguenti modalità / The following options are available:

Firma il documento manualmente / Sign the application (no digital signature)

Per firmare manualmente il documento è necessario scaricare il PDF del documento sul proprio computer, stamparlo, firmarlo manualmente, effettuarne la scansione in un file PDF e caricare quest'ultimo sul sito. / If you can't sign the document digitally as specified in the other sections you need to download the pdf file of the application, print it, sign it in orginal, scan it in a pdf file and upload it again on the website.

ATTENZIONE: la scansione, oître alle pagine della domanda, dovrà contenere nell'ultima pagina la copia di un documento di identità in corso di validità (questo passaggio non è necessario se la copia del documento di identità è stata inserita tra gli allegati alla domanda) / WATCH OUT: the copy of a valid identity document must be included as the last page of the scanned pdf, after the application form pages (this step can be dispensed with if a copy of the document was uploaded as an attachment of the application form)

Firma il documento sul server ConFirma / Sign the application on the server using ConFirma service

Per firmare digitalmente il documento è necessario avere una dotazione hardware (ad esempio smart card o dispositivo USB con certificato digitale di sottoscrizione rilasciato da un Certificatore accreditato) compatibile con il servizio ConFirma. Dopo la firma sarà possibile scaricare il PDF firmato / In oder to sign digitally the application it is necessary to have an hardware (e.g. smart card or USB with digital signature certificate issued by an approved certification body) compatible with ConFirma service. After signing, applicants can download the signed pdf application

Firma digitalmente il documento sul tuo personal computer / Sign the application digitally on your po

Per firmare digitalmente il documento è necessario avere una dotazione hardware (ad esempio smart card o dispositivo USB con certificato digitale di sottoscrizione rilasciato da un Certificatore accreditato) e software di firma digitale con cui generare, a partire dal file PDF del documento scaricato da questo sito, il file firmato in formato pdf.p7m da ricaricare sul sito stesso / In oder to sign digitally the application it is necessary to have an hardware (e.g. smart card or USB with digital signature certificate issued by an approved certification body) and a software for digital signatures in order to create a pdf.p7m file from the pdf file downloaded from this site. The pdf.p7m file must be uploaded in the website again

The candidate must select the desired option and carefully follow the subsequent instructions in order to correctly complete the submission of the application.

If the user chooses the first procedure with Firma Manuale / Manual Signature (the most common choice), click on Scarica PDF/Download PDF

NB: In case of access via SPID, no signature will be required when submitting the application and it will be sufficient to click on Presenta/Submit

FIRMA MANUALE / HANDWRITTEN SIGNATURE

Firma il documento manualmente / Sign the application (no digital signature)

Scaricare (download) la form già compilata / Download your filled-in form

▲ Scarica PDF / Download PDF

Stampare la domanda / Print out the application

Firmare in modo leggibile con inchiostro scuro l'ultima pagina della domanda stampata / Sign the last page of the printed

Effettuare la scansione, in un unico file PDF, della domanda firmata e del documento d'indentità fronte/retro / Scan your signed application and your identity document (both sides), within a single PDF document N.B. Il documento d'identità non è necessario se già caricato all'interno della domanda / The identity document is not required if already uploaded in the application form

Effettuare l'upload del file PDF / Upload the PDF document

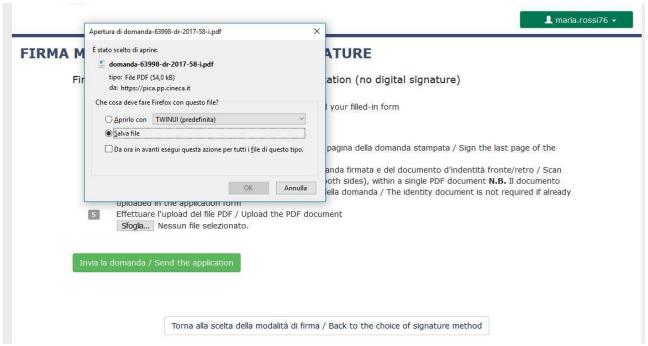
Sfoglia... Nessun file selezionato.

Presenta la domanda / Submit the application

Torna alla scelta della modalità di firma / Back to the choice of signature method

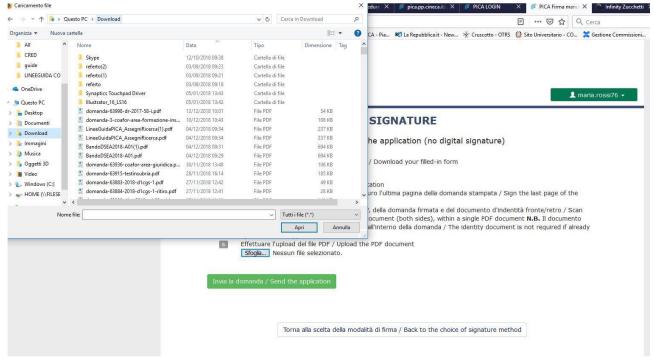
Save the file on your computer, print it, sign it and scan it:



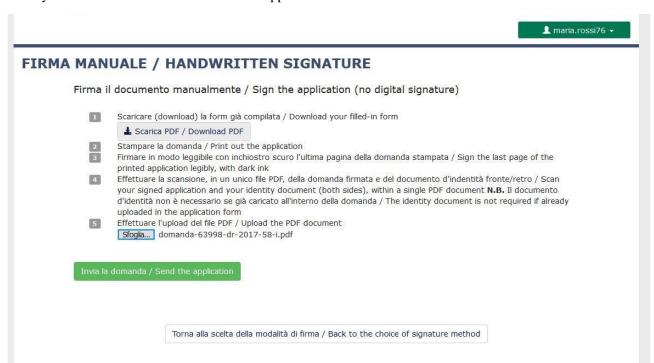


To reload the signed application, click on the file, then on "Apri / Open" and then on "Sfoglia / Browse":



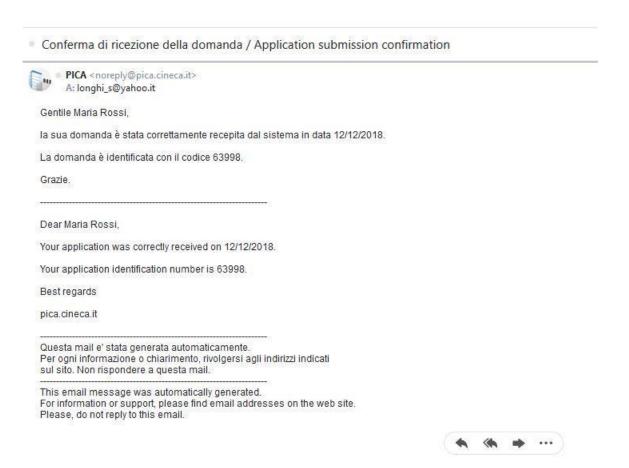


Finally click on Invia la domanda/Send the application:





Once the application has been sent, which must take place within the deadlines set by the notice, the candidate will receive an e-mail confirming delivery.



At the end the system will confirm the correct sending of the application reporting a unique identifier for the submitted application:



If the candidate has submitted the application and received the submission confirmation email, it will no longer be possible to access this application to modify it, but it will only be possible to withdraw it by clicking on the V"Ritira/Withdraw" button on the home page (Dashboard).



Even in the case of Withdrawal, the user must fill in the relevant page and click on Salva e torna al cruscotto/Save and back to dashboard.

You will receive an email in which you will see your request to withdraw the application

